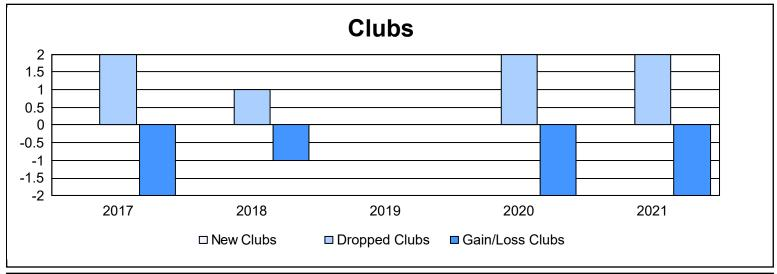
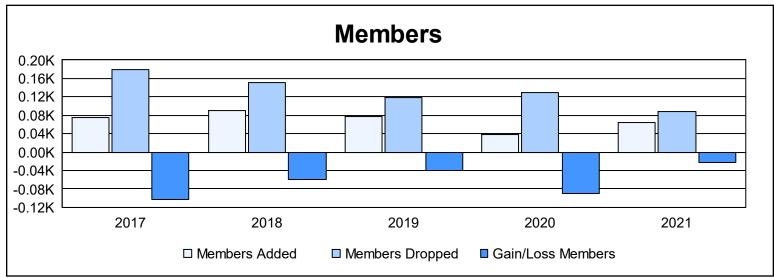
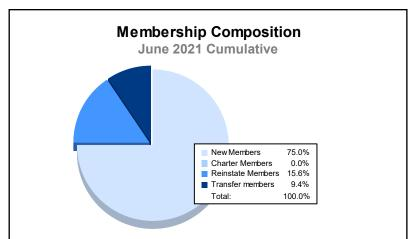
District 11 E2

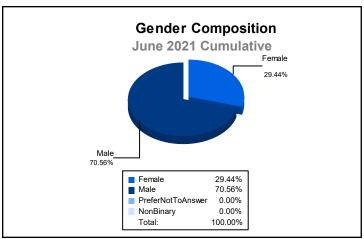
As of June 2021 Cumulative

Year	New Clubs	Dropped Clubs	Gain/ Loss Clubs	New Members	Charter Members	Reinstate Members	Transfer Members	Total Member Added	Total Members Dropped	Gain/ Loss Members
2016-2017	0	2	-2	66	0	3	7	76	180	-104
2017-2018	0	1	-1	83	0	4	3	90	150	-60
2018-2019	0	0	0	69	1	2	6	78	119	-41
2019-2020	0	2	-2	34	1	3	1	39	129	-90
2020-2021	0	2	-2	48	0	10	6	64	87	-23
Average	0	1	-1	60	0	4	5	69	133	-64









MBR0065 Page 2 of 2 8/17/2021 9:40:28AM